## **Objectives and Sticky Knowledge**

#### **Previous Knowledge:**

- Know how to use tone shading with pencils
- To know how to cross hatch, blend, stippling, scumbling and contour hatching
- Create a piece of art based on observational drawing using techniques they have learnt. 3.



#### **Land Objectives and Sticky Knowledge:**

-To draw using lines (line drawings), selecting different drawing pencils, and experimenting with single-line line drawings	-To be confident to draw in 3D, using highlight and lowlight and previously learned sketching techniques
<ol> <li>I know that different leads create different thicknesses of line.</li> <li>I know that continuous lines can be drawn to create objects and images.</li> </ol>	<ol> <li>I know that 3 dimensional drawings use shading to make an object appear not to be flat.</li> <li>I can identify where items need shade in order to appear 3D.</li> <li>I know that different shades of the same colour can be used to make an object appear 3D.</li> </ol>

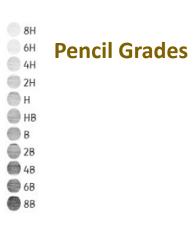
Sea:	Links to CST and CTK Values:	
Links with 'Communication' Golden Thread		
'		



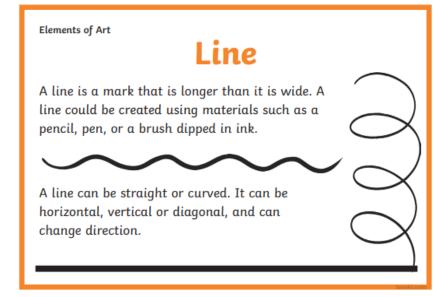
# **Year 4 Art Knowledge Organiser**

### **Key Vocabulary**

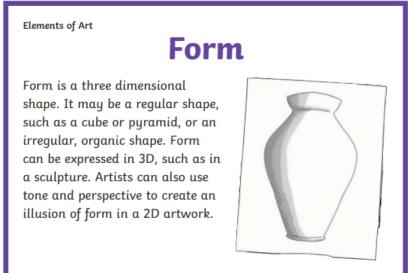
3 D	Three dimensional appearance
Form	Form is a three dimensional shape.
Shape	A shape is flat and is created by a closed line. The shape might be an outline or filled in with solid colour, shading or a pattern.
Space	Space is the area around or between objects. Space includes the background, foreground and middle ground.











**Sky Objectives:** 1.To select different drawing pencils for a desired effect and to be confident to draw in 3D using highlight and low light.

- 2.To know tertiary colours and how they're mixed.
- 3.To create effective 2D designs and to use tools to create holes and hallows and scratch details/texture.